
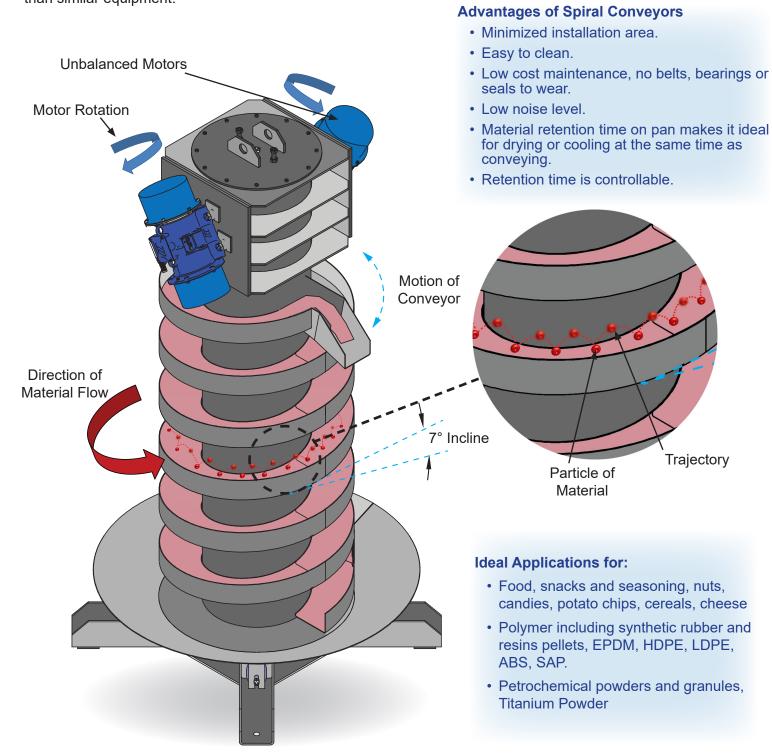
VIBRA SCREWVIBRATING SPIRAL CONVEYORS



Spiral Conveyors

Special spiral elevating conveyors lift materials vertically up to 20 ft (or more) within a very small horizontal area. All vibrating feeder/conveyors are well suited to batching applications due to their characteristic quick cut-off of material flow

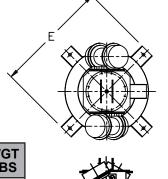
They may be totally enclosed, with doubled conveying windings for the cooling or heating during the elevation process, circulating hot or cold air, hot or cold water. The vibratory drive produces long term operation with less maintenance than similar equipment.

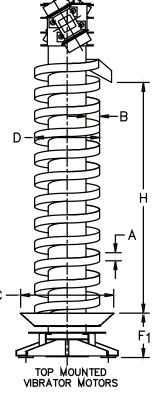


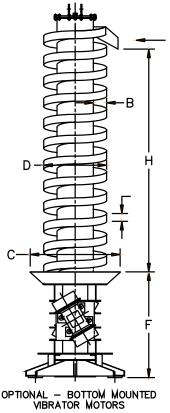
A vibrating drive (electromechanical motors with adjustable eccentric weights) accelerates spiral trough structure in the jump direction, gently moving the bulk material forward in tiny jumps (exaggerated in the diagram). The transport process is determined by the frequency and amplitude of vibration (produced by the motors), the angle of impact and the trough inclination. The drive system is selected on the basis of the conveying length, convey rate, the material handling characteristics and any additional functions.

SPIRAL ELEVATING CONVEYORS

MODEL	RATE FT³/HR	"H"	"D"	"A"	"B"	"C"	"E"	"F"	"F1"	"J"	WGT LBS	
WF1000/340- U4X	67	40	14	2	2 11/16	21	32	22	13	4	419	
WF1500/340- U4X	67	60	14	2	2 11/16	21	32	22	13	4	475	
WF2500/340- U4X	67	99	14	2	2 11/16	21	32	22	13	4	598	
WF3000/340- U6X	67	118	14	2	2 11/16	21	32	22	13	4	639	
WF3500/340- U6X	67	138	14	2	2 11/16	21	32	22	13	4	662	
WF5000/340- U11X	67	197	14	2	2 11/16	21	32	25	13	4	1058	
WF1500/560- U10X	141	60	22	3	4 5/8	32	43 3/8	30	15	5	926	
WF2000/560- U10X	141	79	22	3	4 5/8	32	43 3/8	30	15	5	992	(
WF2500/560- U10X	141	99	22	3	4 5/8	32	43 3/8	30	15	5	1080	
WF3000/560- U10X	141	118	22	3	4 5/8	32	43 3/8	30	15	5	1180	
WF5000/560- U11X	141	197	27	3	4 5/8	32	43 3/8	35	15	5	1918	
WF2000/680- U16W	247	79	27	4	7 1/8	38	47 1/4	35	15	6	1433	
WF3000/680- U18W	247	118	27	4	7 1/8	38	47 1/4	35	15	6	1720	
WF5000/680- U18W	282	197	27	4	7 1/8	38	47 1/4	38	15	6	2536	
WF6000/680- U18W	282	237	27	4	7 1/8	38	47 1/4	38	15	6	2822	
WF2000/900- U35W	459	79	35	5	7 1/2	44	52	45	18	9	2646	
WF 3000/900- U35W	459	118	35	5	7 1/2	44	52	45	18	9	3153	
WF 5000/900- U53W	388	197	35	5	7 1/2	44	52	45	18	9	4564	
WF 6000/900- U53W	388	237	35	5	7 1/2	44	52	45	18	9	5116	
WF 7000/900- U53W	388	276	35	5	7 1/2	44	52	45	18	9	5623]

















The Vibra Screw Guarantee

No time limits. No conditions.

If your Vibra Screw equipment doesn't perform in the service for which it is sold, we'll refund your money. Ask any other equipment manufacturer to put that in writing.



VIBRA SCREW INC. 755 Union Blvd , Totowa, NJ 07512 Ph: 973-256-7410 Fax: 973-256-2114 www.VibraScrew.com